# HOPSCOTCH GUESHILLIG




Episode 3 Conflict



# DIGITAL TOOL CONTENTS

- Animated Video (3 Formats)
  - · "Hopscotch Goes Hiking" Episode
  - "Hopscotch Goes Hiking" Episode with Conflict Literacy Lesson
  - · Literacy Lesson: Conflict
- 9 Conflict Activities
- EDITABLE Templates of Conflict Activities
- Suggestions for Implementation
- Digital Links for Google DriveTM
- Answer Keys for Applicable Activities!

### HOPSCOTCH GOES HIKING: EPISODE 3



Engaging Animated Short Film


Embedded Literary Skills



Focus Skill: Conflict

> Replay to Rewatch, Review & Relearn

## LITERACY LESSON VIDEO



Conflict
Definition

Animated
Example of

Identifying &

Analyzing

Conflict

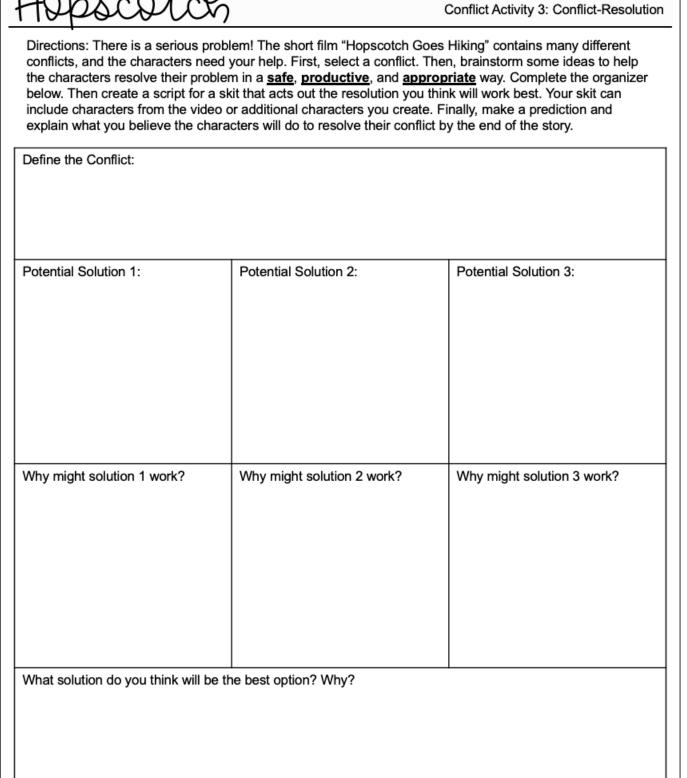
THE POP-UP THUNDERSTORM POSED A SERIOUS DANGER
TO SAM'S FAMILY AS THEY HIKED ALONG THE TRAIL.
THEY QUICKENED THEIR PACE AND ANXIOUSLY SEARCHED
FOR A SAFE PLACE TO STOP AND WAIT OUT THE STORM.

Explanation of Literary Skill

Utilize Replay for Skill Review

### CONFLICT ACTIVITIES

Name:



>

9 Conflict Activities

Graphic Organizers, Advice Column & More!

Varying Levels of Difficulty

Scaffold Students' Learning

THE ADVENTORES OF ~	Name:		
Hopscolch	Conflict Activity 8: Layers of Co	onflict	
activity, choose a pivotal moment in the film that	ng" contains a number of different conflicts. For this also captures a conflict the characters face. Draw a n, answer the prompts in the graphic below to dig deepen any other elements of the story.	er	
	Pivotal Moment Summary		
	Summarize the moment. What happens? Why?		
		_	
		-P	
		\$	
What conflict most closely connects to this moment? What type of conflict is it?			
How are the characters influenced by this conflict in this moment?			
How does this moment build suspense in the story?			
K7			
What other conflicts or actions does this	s moment cause or contribute to later in the story?	$\dashv$	

Activities Come in EDITABLE Templates

Create
Assignments
for Any Text

> Digital Conflict Workbook

Allows for Flexible Implementation

RESOURCE ALSO INCLUDES...

Conflict Answer Keys • Google Drive™ Links

### IMPLEMENTATION NOTES

#### Implementation Suggestions

The Adventures of Hopscotch materials are designed to provide teachers with a variety of resources to teach students the literary elements – in particular – conflict. The collection of materials can be overwhelming. Due to the wide range of needs, the following "road map" provides suggestions for utilizing the activities and maximizing the resources included. The resources can be used for **any** and **all** models.

#### Video Formats

- Short Film Format A is the original film and does not include the instructional component.
- Short Film Format B includes a brief literacy lesson of the focus skill, conflict, at two points during the film. The instructional component includes the definition, explanation, brief example, and conflict question.
- Literacy Lesson is the stand-alone instructional component. Its inclusion will allow students to replay the lesson whenever they need to review or refresh their understanding.
- · Use whichever format best suits the needs of your students and classroom context.

Implementation Model	Suggestions
Part of Rotation & Centers	<ul> <li>If implementing a rotation model or centers in your classroom, the Hopscotch conflict activities can be used as a center.</li> <li>Conflict activities can be assigned, students may select their work, or utilize the choice board to implement the center over several class periods. No matter the assignment choices, a center maximizes their exposure to this skill in a small amount of time.</li> </ul>
Pull-Out/Small Groups	<ul> <li>Select the activities from the Hopscotch materials that students would benefit from having teacher assistance readily available. Guide students in small groups while the rest of the class engages in independent work or a rotation model.</li> <li>Use the resources to differentiate for students' needs when working independently as well. For the periods when students are working independently, the assignments are structured in ways that enable accommodation. For example, assign conflict analysis graphic organizer for independent work and work on suspense comics in a small group.</li> </ul>
Remediation	<ul> <li>The video and activities can be used over the course of a unit, semester, or even entire school year. Each time students need a refresher on conflict, they can watch Hopscotch's story and complete a conflict activity. Activities can be assigned by increasing difficulty as the year progresses, ensuring students are being challenged in appropriate ways throughout the year.</li> <li>The video and activities can also be used to accommodate the needs of all learners. The visual elements allow the resources to be accessible to all students from all backgrounds. The resources can be a teaching tool, remediation tool, and even a re-teaching tool.</li> </ul>
In-Class Instruction & Virtual Hybrid	<ul> <li>If you engage in in-class instruction and distance learning at the same time, the resources can help facilitate this model. Especially since this model requires a wealth of resources to keep students engaged with a variety of assignments – both in the classroom and independently at home.</li> <li>For in-class students, direct instruction and small groups provide them with the help they need to master skills and overcome obstacles. Work can be tailored to their specific needs. For instance, a small group may need to focus on the more challenging conflict assignments, while another group may benefit most from the choice board. In all cases, students engage with work that is differentiated and appropriately rigorous.</li> <li>When learning takes place at home, access to the video and resources allow for flexible implementation. The video can serve as a re-teaching tool and provide students with an avenue to engage with the material and do so independently. They can then practice the skills they learned in class and do so successfully at home.</li> </ul>

> Suggestions for Classroom Use

Options to Maximize Learning

Tips for Multiple Instructional Models

> Single Class to Year—long Scope

# TERMS OF USE

This downloadable resource supplies one single—teacher license for use in your classroom. Photocopying of this product is allowed only for the classroom use of the purchaser. Replication of this product, in whole or in part, for commercial sale or broader distribution is strictly prohibited. This product also may NOT be shared electronically, digitally, or otherwise in a manner that violates the Terms of Use detailed by LIT Lessons. For explicit information on permissions, Please see the chart below and the Terms of Use document included in the folder of this resource. Thank you for your cooperation and understanding.

You May	You May NOT
<ul> <li>Use the video and/or resources for your own personal use.</li> <li>Use the video and/or resources for your own classroom and/or students.</li> <li>Copy the video and/or resources for use in your classroom for your students.</li> <li>Upload and add the video and/or resources to your secured, password—protected classroom website that only your students and parents can access.</li> <li>Upload and add the video and/or resources to your classroom's Google Drive.</li> </ul>	<ul> <li>Give the video and resources to others.</li> <li>Copy the video and resources for the use by others.</li> <li>Upload and post the video and/or resources on a website, including a personal site, public classroom website, school or district website, or any other public website, such as YouTube or Vimeo.</li> <li>Sell any part of the video and/or resources.</li> <li>Modify any part of the video and/or resources for resell or for free.</li> <li>Sell supplementary curricular materials to accompany the video.</li> </ul>

© 2020 LIT Lessons. All rights reserved. Copying any part of this product and placing it on the Internet in any form (even a personal/ unsecured classroom website) is strictly forbidden. Doing so is a violation of the Digital Millennium Copyright Act (DMCA).

# CREDITS

Germantown Studios, Breakthrough Visuals, Yadi Angel Art, and Katrina Kopeloff Illustration are owed a big <u>Thank You</u> for helping bring Hopscotch to life. I cannot thank them enough for their contributions both to the story and the project. Their hard work, dedication, and feedback helped make it all possible. For more information on their work, please click on their logos below.





#### GERMANTOWN STUDIOS

Yadi Angel Art

ANIMATION FOR THE LIFE SCIENCES, FINANCIAL, NON2PROFIT, EDUCATION, AND RETAIL SECTORS

katrina kopeloff.com

Thank you to the following graphic artists; their fonts and graphics were purchased and used for this product.







